# **KEY PARAMETERS IN LAPPING**

**Ikhwan Arief** 

University of Huddersfield, Queensgate, Huddersfield HD1 3DH, United Kingdom

# ABSTRACT

Lapping is discussed in this paper. Key parameter of lapping is reviewed under systematic view of manufacturing system. Currently, such parameters considered as tacit knowledge. The obtained key parameters will be used as the foundation of a knowledge warehouse system development in lapping process. The key parameters translated into basic data and information structure.

KEY WORDS: Lapping, Machining System, Knowledge Structure, Key Parameter

## **1. INTRODUCTION**

Characteristic of manufacturing processes are dynamic, where states are constantly changing and decisions have to be made within a short time. It is often preferable to make a decision at the right moment rather than to seek the optimum decision without time limit. The better manufacturing companies have the available relevant data at the right time, the better decision they can reach. Computers are tools that can be employed to minimize the gap between the demands of time and decision. Computer systems can store and manipulate large quantity of data in a short period of time, hence the acceptance of computers by industries as data processing equipment.

Manufacturing deals with the conversion of raw materials into finished materials or products. A manufacturing operation can be viewed as a manufacturing system with inputs equal to the raw materials and with outputs equal to the finished materials or products. The types of processes that arise in manufacturing include casting, machining such as drilling, cutting, and grinding, materials handling using conveyors and robotic loaders/unloaders, casting, painting or plating, parts assembly, molding, brewing or cooking, blending or mixing, and waste management. Figure 1 illustrates the manufacturing system in general.

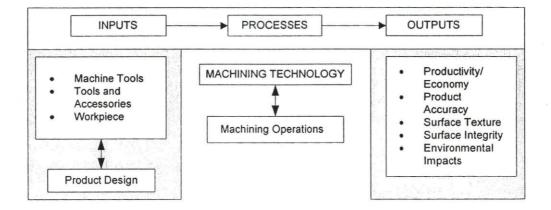


Figure 1. Input/Output Representation of A Manufacturing System

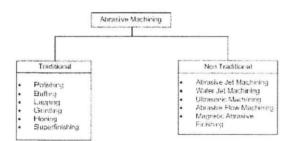
A manufacturing system is specified in terms of a collection of stations (machines, processes, or work centres) that are required to produce the product. The equipment needed to manufacture the product comprises the machine or process level of manufacturing hierarchy.

Managing Assets and Infrastructure in the Chaotic Global Economic Competitiveness

# 2. OVERVIEW OF ABRASIVE MACHINING

Abrasive machining works by forcing abrasive particles, or grains, into the surface of workpieces so that each particle cuts away a small bit of material. Abrasive machining is similar to conventional machining, such as milling or turning, because each of the abrasive particles acts like a miniature cutting tool. Unlike conventional machining, the grains are much smaller than a cutting tool, and the geometry and orientation of individual grains are not well defined. Most abrasive cutting edges of abrasive machining is less power efficient and generates more heat.

Figure 2 classifies abrasive machining processes as a part of manufacturing processes and which include technology grinding, superfinishing, honing, lapping, polishing, etc. The common characteristic of these processes is that its main stock removal mechanism is the process. processes abrasive The are manufacturing techniques which employ very hard granular particles in machining, abrading, or polishing to modify the shape and surface texture of manufactured parts. While accuracy and surface texture requirements are common reasons for selecting abrasive processes, there is another common reason. Abrasive processes are the natural choice for machining and finishing hard materials and hardened surfaces. Abrasive processes are usually expensive, but capable of tighter tolerances and better surface finish than other manufacturing processes.



# Figure 2. Classification of Abrasive Machining Processes

Traditionally, manufacturing processes are conducted by operators in workshops or shopfloors. These operators worked based on their experiences after several years using particular machines. They are considered as experts in their jobs. The knowledge belong to these operators will be hard to be replaced even they transferred their knowledge to 'younger' operators. The operators that succeeded former operators will need to get acquainted with the process and the machine to gain better understanding and follow the best practices as demonstrated by their 'seniors'.

Best practices to produce expected final result from finishing processes will rely on deep understanding of the process itself. Several factors such as workpiece properties, tools properties, abrasives machining operation conditions are only a few of related variables that need to be concerned. Lapping and polishing have different stock removal mechanism from grinding or any other processes. Both of the processes are free abrasive processes. (Marinescu, Hitchiner, Uhlmann, Rowe, &Inasaki, 2007).Furthemore, most of the knowledge used in the study of lapping and polishing has been carried out from tribology. Currently, tribology is a means in studying wear, friction and lubrication of grinding process that is widely used in manufacturing.

Lapping generate very fine surface finishes. created high dimensional accuracy and flatness. and minimum subsurface damage. The techniques have been around for many years. Modern industries employs lapping to achieve high precision surfaces, such as semiconductor manufacturing, read or write heads, and hard disk preparation. In ceramic industries, lapping is a very important finishing technique. The process is intended for removing the material from workpieces and producing the desired part form and finish on brittle and ductile materials by randomly oriented abrasive and superabrasive particles.

Abrasive machining processes can be divided into two categories based on how the grains are applied to the workpiece (Kalpakjian&Schmid, 2003):

 In bonded abrasive processes, the particles are held together within a matrix, and their combined shape determines the geometry of the finished workpiece. For example, in grinding the particles are bonded together in a wheel. As the grinding wheel is fed into the part, its shape is transferred onto the

Managing Assets and Infrastructure in the Chaotic Global Economic Competitiveness

workpiece. Common processes in bonded Grinding, Honing, Tape abrasive are; finishing, Buffing, and Abrasive sawing

In loose abrasive processes, there is no 2. structure connecting the grains. They may be applied without lubrication as dry powder, or they may be mixed with a lubricant to form a slurry. Since the grains can move independently, they must be forced into the workpiece with another object like a polishing cloth or a lapping plate. Common processes in this category are; Polishing, Lapping, Abrasive Flow Machining (AFM), Water-jet cutting, and Abrasive blasting.

Abrasive processes also categorized into : (i) grinding, (ii) honing, (iii) lapping, (iv) polishing. Grinding and honing are processes which employ bonded or fixed abrasives within the abrasive tool, whereas lapping and polishing employ free abrasive particles, often suspended in a liquid or wax medium.

In abrasive machining, the main objectives are usually to minimize friction and wear of the abrasive while maximizing abrasive wear of the workpiece. Other objectives are concerned with the quality of the workpiece, including the achievement of a specified surface texture and avoidance of thermal damage.

#### **3. KEY PARAMETERS IN LAPPING**

Lapping is defined as a cutting process with loose abrasive grains dispersed in a paste, which is guided on the lapping tool with nondirectional paths. It is also known as a cutting process with geometrically undefined cutting egdes.

According to the classification of surface to be generated, type of surface, kinematics of the cutting process, and tool shape (profile), lapping process can be divided into:

- 1. Surface lapping
- Cylindrical lapping 2
- Thread lapping 3.
- Roll lapping 4
- 5. Profile lapping
- 6. Ultrasonic-assisted lapping
- 7. Lapping-in
- Vapor lapping 8.
- 9. Dip lapping

With certain force and speed, abrasive particles, which are harder and crystalline tougher than workpiece materials, remove small chips from the workpiece. The pressure applied during operation may cause abrasive particles to crack. If the resistance of particle against breakage is too high, sharp edges of the particle become dull and cutting operation becomes difficult. The strength of particles against breakage should be at a certain value so that the dull edge breaks and a new cutting edge can appear.

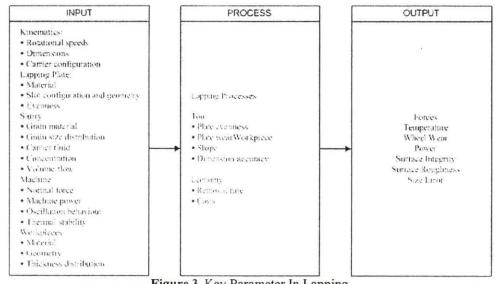


Figure 3. Key Parameter In Lapping

Managing Assets and Infrastructure in the Chaotic Global Economic Competitiveness

Abrasive size has also influence on surface roughness. The more abrasive particles accumulate in a unit volume, the better surface roughness can be obtained in lapping. Therefore, the number of abrasive particles is very important for better surface quality. The basic key parameter of lapping presented in figure 3 in the form of inputs, lapping processes and outputs produced.

# 4. CONCLUSION

Lapping process is discussed in this paper. It can be concluded that inputs in lapping process are; kinematics, abrasive tools, slurry and coolant, machine properties, and workpiece properties. The process will be the designated abrasive processes namely lapping. Outputs of the system are forces, temperature, vibrations, surface properties, and size errors. Key parameters were suggested. The suggested parameters were separated into input – process – output schematic in order to follow the basic manufacturing systematic view. The mentioned parameters can also be addressed as key parameters in the knowledge management of loose abrasive machining.

### REFERENCES

- ASM International Handbook Committee. (1999). ASM Handbook, Vol. 16, Machining. ASM International.
- Davenport, T. H., and Prusak, L. (1998). Working Knowledge: How Organizations Manage What The Know. Boston, Massachusetts: Harvard Business School Press.
- Dymond, A. (2002). The Knowledge Warehouse: The Next Step Beyond Data Warehouse. SAS Users Group International 27. Orlando, Florida: SAS.
- Firestone, J. M. (2000). Knowledge Base Management Systems and The Knowledge Warehouse: A "Strawman". Working Paper.

- Gates, J. (1998). Two-body and three-body abrasion: Critical Discussion. *Wear*, pp. 139 - 146.
- Groover, M. P. (2007). Fundamentals of Modern Manufacturing - Materials, Processes, and Systems. Hoboken: John Wiley and Sons, Inc.
- Ichijo, K., and Nonaka, I. (2007). *Knowledge Creation and Management: New Challenges for Managers*. New York: Oxford University Press.
- Kalpakjian, S., and Schmid, S. R. (2003). Manufacturing Processes for Engineering Materials. Pearson Education.
- Klocke, F. (2009). Manufacturing Processes 2. Grinding, Honing, Lapping. Berlin: Springer-Verlag.
- Lacalle, L. L., and Lamikiz, A. (2009). Machine Tools for High Performance Machining. London: Springer-Verlag.
- Marinescu, I. D., Hitchiner, M., Uhlmann, E., Rowe, W. B., and Inasaki, I. (2007). Handbook of Machining with Grinding Wheels. Boca Raton: CRC Press.
- Marinescu, I. D., Rowe, W. B., Dimitrov, B., and Inasaki, I. (2004). *Tribology of Abrasive Machining Processes*. New York: William Andrew, Inc.
- Marinescu, I. D., Uhlmann, E., and Doi, T. K. (2007). *Handbook of Lapping and Polishing*. Boca Raton: CRC Press.
- Oberg, E., Jones, F. D., Horton, H. L., and H.Ryffel, H. (2004). *Machinery's Handbook*. New York: Industrial Press, Inc.
- Onge, A. S. (2001). Building a Knowledge Warehouse. *Modern Materials Handling*, p. 41.

Managing Assets and Infrastructure in the Chaotic Global Economic Competitiveness

.

۰,

186

- Onge, A. S. (2001). Knowledge Management and Warehousing. p. 33.
- Onge, A. S. (2001). Tools for a Knowledge Warehouse. *Modern Materials Handling*, p. 31.
- Ray, L. (. (2008). Requirement for Knowledge Management: Business Driving Information Technology. Journal of Knoweldge Management, 156 - 168.
- Robbins, S. (2003). Organizational Behavior, 10th ed. New Jersey: Prentice-Hall, Upper Saddle River.
- Salmon, S. C. (2010). What is Abrasive Machining? *Manufacturing Engineering*, 64 - 68.
- Schwikkard, D., and du Toit, A. (2004). Analysing knowledge requirements: a case study. Aslib Proceedings (pp. 104 - 111). Emerald Group Publishing Limited.
- Shyam Bahadur, J. M. (1999). Wear Processes In Manufacturing. West Conshohocken: American Sosciety for Testing and Materials.
- Tiwana, A. (2000). The Knowledge Management Toolkit: Practical Techniques for Building A Knowledge Management System. Upper Saddle River, NJ: Prentice Hall.
- Tonshoff, H. K., Peters, J., Inasaki, I., and Paul, T. (1992). Modelling and Simulation of Grinding Processes. *Annals of the CIRP* Vol. 41/2/1992, 41 (2), 677-688.
- Venkatesh, V. C., and Izman, S. (2007). Precision Engineering. New Delhi: Tata McGraw-Hill Publishing Company Limited.
- Watson, I. (2003). Applying Knowledge Management: Techniques for Building

Corporate Memories. San Fransisco: Morgan Kaufmann Publishers.

- Webster, J. A. (2007). Improving Surface Integrity and Economics of Grinding by Optimum Coolant Application, With Consideration of Abrasive Tool and Process Regime. Journal of Engineering Manufacture, 1665-1675.
- Y, L. (1997). An intelligent system for selction of grinding wheel. Proceedings of the Institution of Mechanical Engineers - B (p. 635). Professional Engineering Publishing.
- Yacci, M. (1999). The Knowledge Warehouse: Reusing Knowledge Components. *Performance Improvement Quarterly*, 132 -140.
- Youssef, H. A., and El-Hofy, H. (2008). Machining Technology: Machine Tools and Operations. Boca Raton<sup>•</sup> CRC Press.
- Zhang, H., and Liang, Y. (2006). A Knowledge Warehouse System for Enterprise Resource Planning Systems. Systems Research and Behavioral Science, 169 - 176.

Managing Assets and Infrastructure in the Chaotic Global Economic Competitiveness